TECHNICAL DATA DATA SHEET 209, REV B

# HERMETIC ULTRAFAST RECOVERY RECTIFIER

## **FEATURES:**

- Isolated hermetic package (TO-254)
- Add Suffix "S" for S-100 Screening per MIL-PRF-19500
- Add Suffix "SA" for S-100 Screening per MIL-PRF-19500 with Group A Testing

**DESCRIPTION:** 100 VOLT, 15 AMP, 35 NANOSECOND, HERMETIC RECTIFIER IN A TO-254 PACKAGE.

## MAX RATINGS/ELECTRICAL CHARACTERISTICS

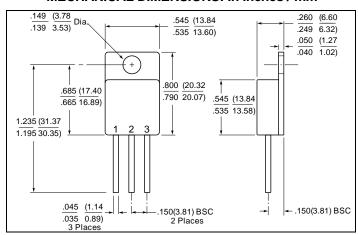
ALL RATINGS ARE AT  $T_A$  = 25 °C UNLESS OTHERWISE SPECIFIED.

RATING	SYMBOL	MAX.	UNITS
PEAK INVERSE VOLTAGE (PER LEG)	PIV	100	Volts
MAXIMUM FORWARD VOLTAGE DROP (PER LEG) (I <sub>f</sub> = 10 Amps)			
$I_F = 10A$ , $T_A = 25 C$	V <sub>f</sub>	1.0	Volts
$I_F = 20A$ , $T_A = 25 C$		1.20	
I <sub>F</sub> = 10A, T <sub>A</sub> = -65 C		1.15	
MAXIMUM DC OUTPUT CURRENT (T <sub>C</sub> = 100 °C)	lo	15	Amps
PEAK SINGLE CYCLE SURGE CURRENT tp = 8.3 msec.	I <sub>FSM</sub>	150	Amps
MAXIMUM REVERSE RECOVERY TIME (I <sub>f</sub> = 0.5A, I <sub>r</sub> = 1.0A, I <sub>rr</sub> = 0.25A)	t <sub>rr</sub>	35	nsec
MAXIMUM REVERSE CURRENT I <sub>r</sub> @ PIV (PER LEG) $T_A = 25 C$	l <sub>r</sub>	10	μА
T <sub>A</sub> = 100 C		1.0	mA
MAXIMUM THERMAL RESISTANCE (PER LEG)	Rыс	2.3	°C/W
MAXIMUM OPERATING TEMPERATURE RANGE	-	-65 to +175	°C
JUNCTION CAPACITANCE V <sub>R</sub> = 10Vdc, f = 1MHz	CJ	150	pF
V <sub>SIG</sub> = 50mV (p-p)			

<sup>\*</sup> Suffix R denotes common anode version.

## TECHNICAL DATA DATA SHEET 209, REV B

#### **MECHANICAL DIMENSIONS: In Inches / mm**



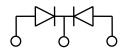
TO-254

### **PINOUT TABLE**

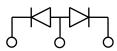
TYPE	PIN 1	PIN 2	PIN 3
DUAL RECTIFIER, COMMON CATHODE	ANODE 1	COMMON CATHODE	ANODE 2
DUAL RECTIFIER, COMMON ANODE (R)	CATHODE 1	COMMON ANODE	CATHODE 2

### **SCHEMATIC**

### **COMMON CATHODE**



### **COMMON ANODE**



#### PART ORDERING INFORMATION:

Part Number	Description
1N6657S	Includes S-100 screening per MIL-PRF-19500
1N6657SA	Includes S-100 screening per MIL-PRF-19500 with Group A Testing
1N6657RS	Includes S-100 screening per MIL-PRF-19500, Common Anode
1N6657RSA	Includes S-100 screening per MIL-PRF-19500 with Group A Testing, Common Anode

#### **DISCLAIMER:**

- 1- The information given herein, including the specifications and dimensions, is subject to change without prior notice to improve product characteristics. Before ordering, purchasers are advised to contact the Sensitron Semiconductor sales department for the latest version of the datasheet(s).
- 2- In cases where extremely high reliability is required (such as use in nuclear power control, aerospace and aviation, traffic equipment, medical equipment, and safety equipment), safety should be ensured by using semiconductor devices that feature assured safety or by means of users' fail-safe precautions or other arrangement.
- 3- In no event shall Sensitron Semiconductor be liable for any damages that may result from an accident or any other cause during operation of the user's units according to the datasheet(s). Sensitron Semiconductor assumes no responsibility for any intellectual property claims or any other problems that may result from applications of information, products or circuits described in the datasheets.
- 4- In no event shall Sensitron Semiconductor be liable for any failure in a semiconductor device or any secondary damage resulting from use at a value exceeding the absolute maximum rating.
- 5- No license is granted by the datasheet(s) under any patents or other rights of any third party or Sensitron Semiconductor.
- 6- The datasheet(s) may not be reproduced or duplicated, in any form, in whole or part, without the expressed written permission of Sensitron Semiconductor.
- 7- The products (technologies) described in the datasheet(s) are not to be provided to any party whose purpose in their application will hinder maintenance of international peace and safety nor are they to be applied to that purpose by their direct purchasers or any third party. When exporting these products (technologies), the necessary procedures are to be taken in accordance with related laws and regulations.