

TECHNICAL DATA DATA SHEET 821, REV. A

HERMETIC ULTRAFAST RECOVERY RECTIFIER

DESCRIPTION: A 300 VOLT, 20/40 AMP, 50 NANO SECOND, RECTIFIER IN A HERMETIC TO-254 PACKAGE.

MAXIMUM RATING

ALL RATINGS ARE AT T_A = 25 °C UNLESS OTHERWISE SPECIFIED.

ALE TATINGS ARE AT TA = 25 O GREEGE OTHER WIDE OF EGILLED.				
RATING	SYMBOL	MAX.	UNITS	
PEAK INVERSE VOLTAGE (PER LEG)	PIV	300	Volts	
MAXIMUM DC OUTPUT CURRENT (T _C = 100 °C)(PER LEG)	lo	20	Amps	
PEAK SINGLE CYCLE SURGE CURRENT tp = 8.3 msec, (PER LEG)	I _{FSM}	120	Amps	
MAXIMUM THERMAL RESISTANCE (PER LEG)	Rыс	2.0	°C/W	
MAXIMUM THERMAL RESISTANCE (PER PACKAGE		1.0		
MAXIMUM OPERATING TEMPERATURE RANGE	-	-65 to +150	°C	

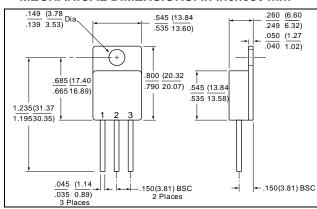
ELECTRICAL CHARACTERISTIC

CHARACTERISTIC	SYMBOL	MAX.	UNITS
MAXIMUM FORWARD VOLTAGE DROP (PER LEG) (I _f = 20 Amps)		1.30	
I _F = 20A,T _A = 125 °C	V_{f}	1.20	Volts
MAXIMUM REVERSE CURRENT Ir @ PIV (PER LEG) , $T_J = 25 ^{\circ}\text{C}$	l _r	50	μА
T _J = 125 °C		1.0	mA
MAXIMUM REVERSE RECOVERY TIME ($I_f = 0.5A$, $I_r = 1.0A$, $I_{rr} = 0.25A$)	t _{rr}	35	nsec
JUNCTION CAPACITANCE $V_R = 10Vdc$, $f = 1MHz$; $V_{SIG} = 100mV$ (p-p) (Max)	CJ	200	pF

SENSITRON

TECHNICAL DATA DATA SHEET 821, REV. A

MECHANICAL DIMENSIONS: In Inches / mm

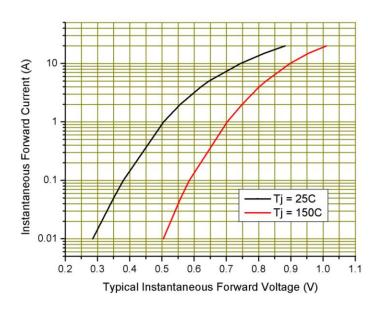


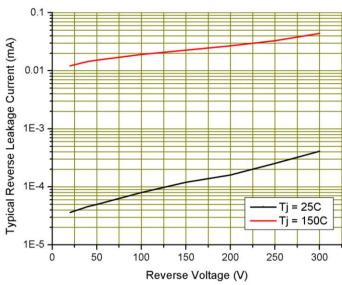
TO-254

PINOUT TABLE

TYPE	PIN 1	PIN 2	PIN 3
SINGLE RECTIFIER	CATHODE	ANODE	ANODE
DUAL RECTIFIER, COMMON CATHODE(P)	ANODE 1	COMMON CATHODE	ANODE 2
DUAL RECTIFIER, COMMON ANODE (N)	CATHODE 1	COMMON ANODE	CATHODE 2
DUAL RECTIFIER, DOUBLER (D)	ANODE	CATHODE/ ANODE	CATHODE

Characteristics Curves





SENSITRON

TECHNICAL DATA DATA SHEET 821, REV. A

DISCLAIMER:

- 1- The information given herein, including the specifications and dimensions, is subject to change without prior notice to improve product characteristics. Before ordering, purchasers are advised to contact the Sensitron Semiconductor sales department for the latest version of the datasheet(s).
- 2- In cases where extremely high reliability is required (such as use in nuclear power control, aerospace and aviation, traffic equipment, medical equipment, and safety equipment), safety should be ensured by using semiconductor devices that feature assured safety or by means of users' fail-safe precautions or other arrangement.
- 3- In no event shall Sensitron Semiconductor be liable for any damages that may result from an accident or any other cause during operation of the user's units according to the datasheet(s). Sensitron Semiconductor assumes no responsibility for any intellectual property claims or any other problems that may result from applications of information, products or circuits described in the datasheets.
- 4- In no event shall Sensitron Semiconductor be liable for any failure in a semiconductor device or any secondary damage resulting from use at a value exceeding the absolute maximum rating.
- 5- No license is granted by the datasheet(s) under any patents or other rights of any third party or Sensitron Semiconductor.
- 6- The datasheet(s) may not be reproduced or duplicated, in any form, in whole or part, without the expressed written permission of Sensitron Semiconductor.
- 7- The products (technologies) described in the datasheet(s) are not to be provided to any party whose purpose in their application will hinder maintenance of international peace and safety nor are they to be applied to that purpose by their direct purchasers or any third party. When exporting these products (technologies), the necessary procedures are to be taken in accordance with related laws and regulations.